Molteni & C

REVERSI XL — STUDIO HANNES WETTSTEIN 2015

1—



Reversi XL, design Studio Hannes Wettstein, is a new version with a deeper seat (112 cm) compared to the Reversi'14. A modular sofa, attentive to the latest trends for soft divans with generous armrests, cushions and hi-tech padding. Available in fabric or leather and suitable for a maximum customisation.

DATASHEET

REGISTERED DESIGN

VII.2016

Dimensions in millimeters and inches. The right to discontinue and make changes is reserved. This information is based on the latest product information available at the time of printing.

REVERSI XL— STUDIO HANNES WETTSTEIN

FINISHES

COVERS

fabric - leather, completely removable.

BASE FINISHES

shiny aluminium - black chrome - pewter colour

Available in fire-resistant version (TB117 and BS5852).

Molteni & C

TECHNICAL INFORMATION

STRUCTURE INTERIOR

Frame made of solid Fir (Picea abies) and chipboard, with elastic straps.

2—

STRUCTURE PADDING

High capacity variable density foam polyurethane. Light velvet cover.

SEAT CUSHIONS

Insert in shaped polyurethane and sterilised feathers. 100% cotton cover.

BACK CUSHIONS

Polyester fibre, sterilised feathers. 100% cotton cover.

BACK SUPPORT

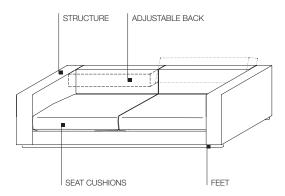
Mixture of unravelled corn fibre and polyester fibre obtained from regenerated materials (solotex) with 100% cotton cover with compartments.

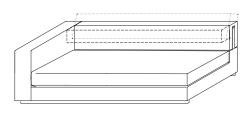
FEET

Shiny aluminium, black chrome or painted pewter colour with plastic stand.

REMOVABLE OUTER COVER

(See attached card, specifically for the cover).





DATASHEET

REGISTERED DESIGN

VII.2016

Dimensions in millimeters and inches. The right to discontinue and make changes is reserved. This information is based on the latest product information available at the time of printing.

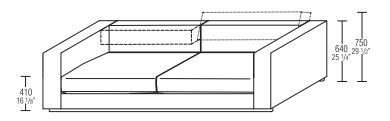
REVERSI XL— STUDIO HANNES WETTSTEIN 2015

DIMENSIONS

Sofa with 2 backrests with mechanism

Notes

Compositions are always closed at the side with an arm

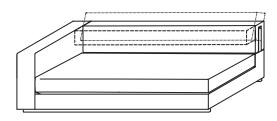


Molteni & C

3-

5

End element with 1 backrest with mechanism



Adjustable back positions Adjustable back positions 1120 44 1/8* Attention: in compositions with corner please add a cushion cod. CU/BR60

DATASHEET

REGISTERED DESIGN

VII.2016

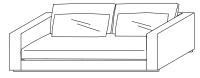
REVERSI XL-

WETTSTEIN

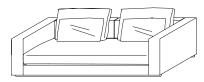
DIMENSIONS

sofa

W 2430 D 1120 H 870 W 95 5/8" D 44 1/8" H 34 1/4" with 2 back cushions W 1000 sitting 2000



W 2430 D 1120 H 870 W 95 5/8" D 44 1/8" H 34 1/4" with 2 back cushions W 800 sitting 2000



DX243B

Molteni & C

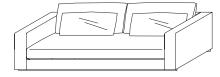


5

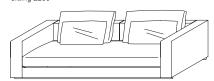
sofa

DX243A

W 2630 D 1120 H 870 W 103 1/2" D 44 1/8" H 34 1/4" with 2 back cushions W 1100 sitting 2200



W 2630 D 1120 H 870 W 103 1/2" D 44 1/8" H 34 1/4" with 2 back cushions W 900 sitting 2200



DX263A

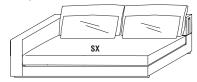
DX263B

Notes

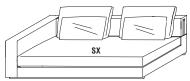
These elements cannot be used alone

end element

W 2220 D 1120 H 870 W 87 3/8" D 44 1/8" H 34 1/4" with 2 back cushions W 1000 sitting 2000



W 2220 D 1120 H 870 W 87 3/8" D 44 1/8" H 34 1/4" with 2 back cushions W 800 sitting 2000



TX222A dx - sx

TX222B dx - sx

W 2420 D 1120 H 870

W 95 1/4" D 44 1/8" H 34 1/4"

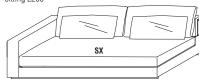
with 2 back cushions W 900

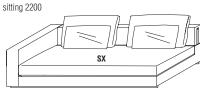
Notes

These elements cannot be used alone

end element

W 2420 D 1120 H 870 W 95 1/4" D 44 1/8" H 34 1/4" with 2 back cushions W 1100 sitting 2200





TX242A dx - sx

TX242B dx - sx

pair of additional cushions W 500 H 500

W 19 3/4" H 19 3/4"



additional cushion W 600 H 600 W 23 5/8" H 23 5/8"



additional cushion W 500 H 400

W 19 3/4" H 15 3/4"



additional cushion for compostions with corner W 600 H 600 W 23 5/8" H 23 5/8"



CU/BR60

DATASHEET

REGISTERED DESIGN

VII.2016

REVERSI XL— STUDIO HANNES WETTSTEIN 2015

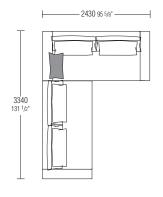
SAMPLE COMPOSITIONS

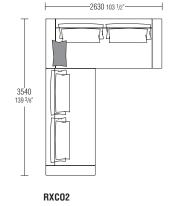
composition 1 TX222A sx DX243A CU/BR60

composition 2 TX242A sx DX263A CU/BR60

Molteni & C





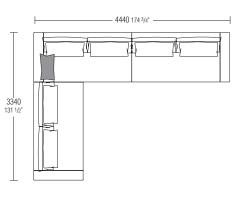


RXC01

composition 3

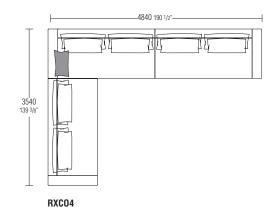
TX222A sx TX222A sx TX222A dx CU/BR60

RXC03



composition 4

TX242A sx TX242A sx TX242A dx CU/BR60



DATASHEET

REGISTERED DESIGN

VII.2016