Molteni&C

REVERSI — HANNES WETTSTEIN 2004



Classic Molteni&C by Hannes Wettstein provide comfort, contained volume and balance, Reversi is a collection of upholstered items integrated with modular elements that multiply the possibilities of shape and use. Articulated in three different positions, the backrest offers just as many seat options: formality, with a higher support for the shoulders, perfect for comfortable conversation; comfort, the ideal reading position; relaxation, with a deeper seat for maximum comfort.

DATASHEET

VII.2016

1-3

molteni.it

REVERSI-HANNES WETTSTEIN 2004

2— 3

FINISHES

COVERS fabric - leather, completely removable. The leather cushions are not reversible.

FEET FINISH shiny steel

Available in fire-resistant version (TB117 and BS5852).

Molteni&C TECHNICAL INFORMATION

STRUCTURE INTERIOR Frame made of solid Fir (Picea abies) and chipboard, with elastic straps.

STRUCTURE PADDING High capacity variable density foam polyurethane. Light velvet cover.

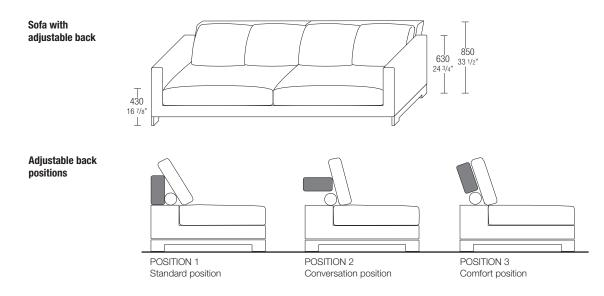
SEAT CUSHIONS Insert in shaped polyurethane and sterilised feathers. 100% cotton cover.

BACK CUSHIONS Polyester fibre, sterilised feathers. 100% cotton cover.

FEET Chrome stainless steel.

REMOVABLE OUTER COVER (See attached card, specifically for the cover).

DIMENSIONS



DATASHEET

VII.2016

molteni.it

REVERSI-HANNES WETTSTEIN 2004

3-З

DIMENSIONS

Notes

The polyurethane foam has variable desities to allow two different versions of seating: hard seat (lounge) or soft seat (comfort)

ELEMENTS WITH ADJUSTABLE BACK

Molteni&C armchair

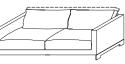
W 1020 D 1020 H 850 W 40 1/8" D 40 1/8" H 33 1/2"



PL100

sofa

W 2220 D 1020 H 850 W 87 3/8" D 40 1/8" H 33 1/2"



D220



pair of additional cushions



W 500 H 500

CCQ/50

W 19 3/4" H 19 3/4"

PF80

additional cushion W 600 H 600 W 23 5/8" H 23 5/8"



CU/60

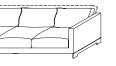




D180

sofa

W 2620 D 1020 H 850 W 103 1/8" D 40 1/8" H 33 1/2"



D260B

D200

W 1020 D 1020 H 430 W 40 1/8" D 40 1/8" H 16 7/8"

W 2020 D 1020 H 850

W 2620 D 1020 H 850

W 103 1/8" D 40 1/8" H 33 1/2"

W 79 1/2" D 40 1/8" H 33 1/2"



additional cushion W 500 H 400 W 19 3/4" H 15 3/4"



DATASHEET

VII.2016

molteni.it

D260A

pouf W 800 D 1020 H 430 W 31 1/2" D 40 1/8" H 16 7/8"