## Molteni & C

# FULHAM — RODOLFO DORDONI 2015

**1**—



Fulham Road, in the heart of the City of London, gives its name to the bed that the Milanese designer has created for a comfortable and regenerating night's sleep. The wooden base, available in a range of colors to match any bedroom décor, makes the bed the protagonist of itself. The wrap-around textile or leather headboard provides a cosy and relaxing niche in which to rest, read or watch television. A bench to be placed at the foot of the bed completes the project.

DATASHEET

REGISTERED DESIGN

VII.2016

Dimensions in millimeters and inches. The right to discontinue and make changes is reserved. This information is based on the latest product information available at the time of printing.

FULHAM— RODOLFO DORDONI

#### **FINISHES**

**COVERS** 

fabric - leather, completely removable.

#### WOOD FINISHES

solid wood stained:

eucalyptus - grey oak - graphite oak - black oak - light elm - dark elm

Available in fire-resistant version (TB117 and BS5852).

### Molteni & C

#### **TECHNICAL INFORMATION**

STRUCTURE (BED AND BENCH)

In solid wood stained. Feet in non-slip plastic.

**2**—

#### HEADBOARD (BED)

Internal structure in Polimex (composite polyester/polyurethane material) covered with density high-resistance foam polyurethane. Light velvet cover.

#### BED SURROUND (LOW AND HIGH BED SURROUND)

Metal frame with polyurethane foam padding. Light velvet cover.

#### SEAT (BENCH)

Internal structure is a solid firwood (Picea abies) frame and chipboard, with elastic straps. Padding in variable density high-resistance foam polyurethane. Light velvet cover.

#### REMOVABLE OUTER COVERS

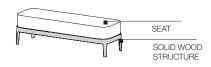
(See attached card, specific for each cover).

#### SLATTED BASE SUPPORT (HIGH BED SURROUND VERSION)

Metal with soft PVC cover.

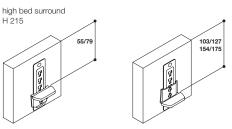








SLATTED BASE SUPPORT



#### DATASHEET

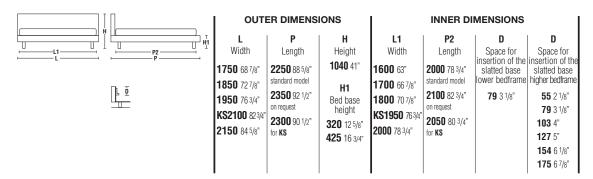
REGISTERED DESIGN

VII.2016

Dimensions in millimeters and inches. The right to discontinue and make changes is reserved. This information is based on the latest product information available at the time of printing.

## FULHAM-RODOLFO DORDONI 2015

#### **DIMENSIONS**



## Molteni & C

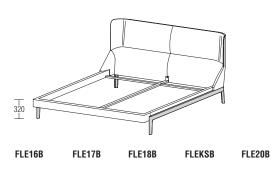
Depth of 2100 mm (82 3/4") (inner measurement) is also available on FLE16 - FLE17 - FLE18 -FLE20.

Slatted bases with electric movement cannot be used.

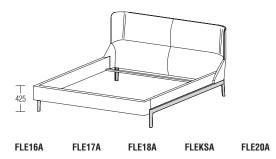
3-3

bed taking a single slatted base or 2 individual slatted bases

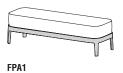
lower bedframe H 110 4 3/8"



higher bedframe H 215 8 1/2"



bench W 1400 D 450 H 420 W 55 1/8" D 17 3/4" H 16 1/2"



DATASHEET

REGISTERED DESIGN

VII.2016

# Molteni & C

# FINISHES MOLTENI&C RANGE

WOODS **MARBLES** METAL PARTS WHITE CARRARA BLACK CHROME EUCALYPTUS AMERICAN WALNUT RED LAGUNA GRAPHITE OAK PEWTER COLOUR **EMPERADOR DARK GREY OAK** BLACK MARQUINA COPPER BLACK OAK SAHARA NOIR DOOR FRAME, TRACK COVERING PROFILES DARK ELM ANODISED ALUMINIUM GRES LIGHT ELM WHITE **BROWN ALUMINIUM** ANTHRACITE